



Comparison of the Elementary-Effects Method and the Coefficient-of-Importance using a One-dimensional Cooling Flow Network

10/11/2019 - Barbara Fiedler



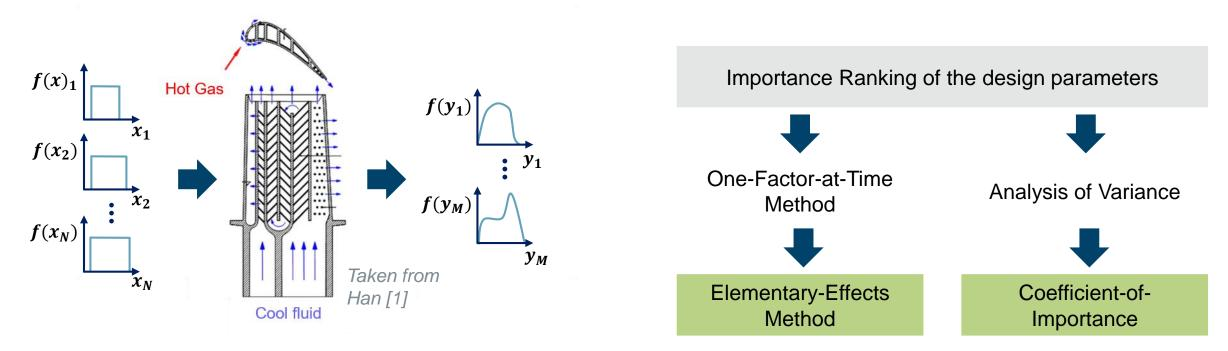
#### **Proprietary Notice**

This document contains proprietary information of the MTU Aero Engines AG group companies. The document and its contents shall not be copied or disclosed to any third party or used for any purpose other than that for which it is provided, without the prior written agreement of MTU Aero Engines AG.



#### **Motivation**

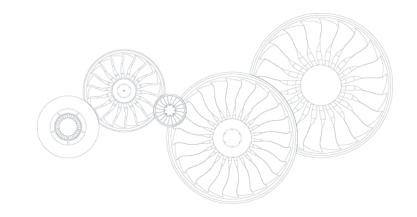
- In modern High-Pressure-Turbines the temperature in the main gas path exceeds the tolerable material temperature
- Therefore efficient cooling of turbine blades and vanes is needed with bleed air taken from the compressor
- Better understanding of the sensitivities of the cooling systems to geometric design parameters can help designing more efficient cooling systems
  - > Comparison of two stochastic methods to quantify the importance of design parameters





#### Agenda

- Deterministic Model
- Parametrization of the Cooling System
- Introduction of probabilistic methods
- Numerical Setup of the Analysis
- Evaluation of the Sensitivity Analysis
- Summary and Outlook





#### **Deterministic Model** Numerical Simulation of the cooling flow

#### **Mesh Generation**

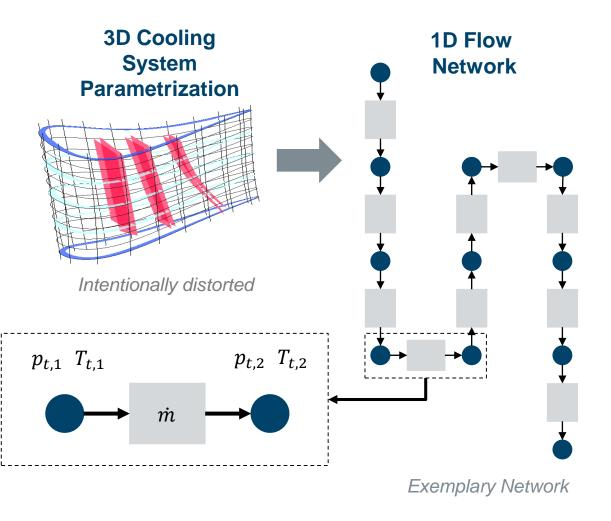
- Conversion of the 3D model into simplified 1D flow network
- Segmentation of the 3D system into characteristic flow elements connected by nodes

#### Physical equation system

- Conservation of mass
- Conservation of energy
- Conservation of momentum

#### Numerical Solver "Inflow" [2]

- Conservation of mass and energy in network nodes
- Differential equations of pipe flow based on Truckenbrodt [3]
- Empirical correlations for pressure loss and heat transfer coefficients



10/11/2019



## Parametrization of the Cooling System

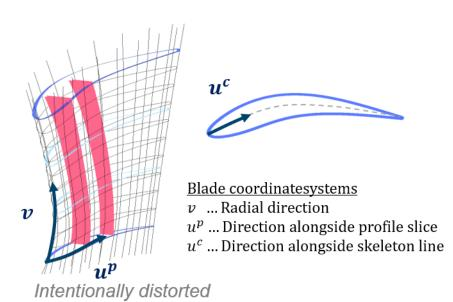
# Overview of components in modern cooling systemsImage: system system

#### Deterministic geometry definition based on cubic splines used for

- Positioning of components
- Definition of parameter distributions alongside components
  - Coordinates of distribution points represent design variables

✓ Cubic splines enable definition of curves of any shape

- Extreme spline deformation due to displacement of points possible
- Point coordinates not suitable as probabilistic variables

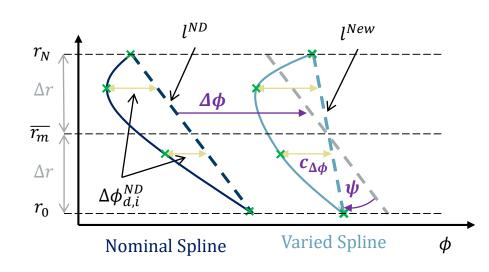


10/11/2019



#### Parametrization of the Cooling System Development of the Analytical-Coupling-Parametric

#### Basic principal of the Analytical-Coupling-Parametric for an exemplary spline $\phi(r)$



#### **Basic principal**

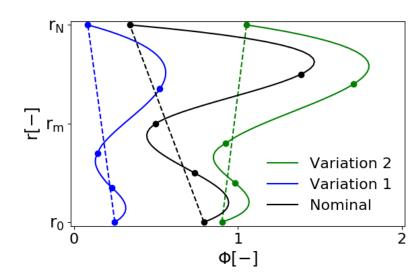
- Introduction of independent, "spline-neutral" parameters constructed from the distribution points of the underlying spline
- A variation of these parameters imposes an incremental delta to the coordinates of the underlying distribution points
- Therefore the distribution points are not moved independently, but are coupled by analytical functions
  - Characteristic of the original shape is preserved

#### **Advantages**

- Universally applicable regardless of the underlying spline shape
- Control over (selected) constructive criteria
- Easier interpretation of the relationships between design variables and resulting system response



#### Parametrization of the Cooling System Development of the Analytical-Coupling-Parametric



#### Nomenclature used in the following

$\Psi^{w1,th}$	Rotation angle of thickness	
	distribution of web 1	

 $\left(\frac{w}{h}\right)_{max}^{c1,rib}$ ... Maximum rib-width to channel height ratio in channel 1

Symbol	Function
$\psi$	Rotation of the spline
$\phi_m$	Reference position of spline
$\Delta r_{max}$	Movement in radial direction (applied as linear functions with $\Delta r_m = \Delta r_{max}$ and $\Delta r_0 = \Delta r_N = 0$ )
$c_{\Delta \phi}$	Spline-Line-Distance-Scaling-Factor
$\Delta \phi_{max}$	Maximum Spline-Line-Distance

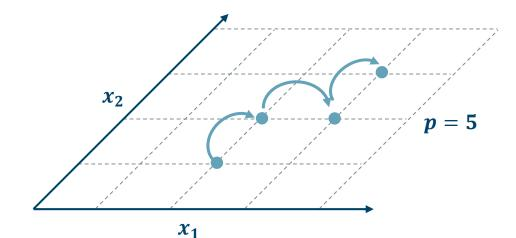
$\phi_{max}$	Maximum spline value
$\phi_{min}$	Minimum spline value

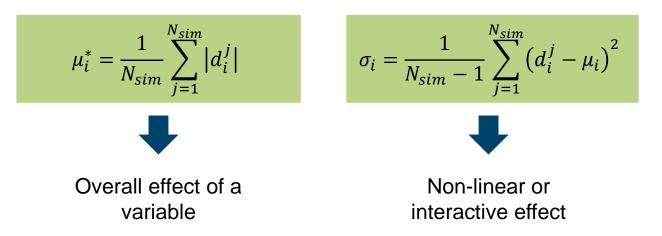
Control of limits  $\phi_{max}$ ,  $\phi_{min}$ , used to construct linear function  $\Delta \phi(\phi)$ , as alternative to parameters  $\phi_m$ ,  $c_{\Delta \phi}$  and  $\Delta \phi_{max}$ 

10/11/2019



#### Introduction of Probabilistic Methods Elementary-Effects Method





#### Introduction of the Method

- One-at-Time approach first introduced by Morris [4]
- Provides two measures to investigate the influence of design variables on the output

#### Procedure for sensitivity analysis [5]

- Partition of each variable range in *p* discrete levels
- Generation of  $N_{sim} = N(N_{var} + 1)$  samples
- Distinction of two samples in single variable
  - > Difference  $d_i$  in output quantifies effect of variable

#### **Evaluation of variable influence**

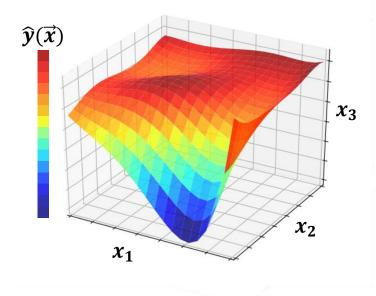
- Modified mean effect μ<sup>\*</sup> [6]
- Standard deviation of effect σ<sub>i</sub>

#### 10/11/2019



#### Introduction of Probabilistic Methods Coefficient-of-Importance

Exemplary Response Surface



$$R^{2} = \frac{\sum(\hat{y} - \bar{y})^{2}}{\sum(y - \bar{y})^{2}}$$

Variance detected by full regression model

 $CoI_i = R^2 - R_{x_i}^2$ 

Variance evoked by variable  $x_i$ 

#### Introduction of the Method

- Analysis-of-Variance based approach [5]
- Quantifies variable importance using polynomial regression models [7]

#### Procedure for sensitivity analysis [7, 8]

- Generation of at least  $N_{sim} = (N_{var} + 1)$  samples
- Approximation of the system response  $\hat{y}$
- Quantification of full regression model quality  $R^2$ 
  - Reduced regression model neglecting a variable quantifies the variable importance

#### **Evaluation of variable influence**

- Coefficient of Importance Col
- ✓ Additional Analysis of Correlations  $\rho_{i,j} = (x_i, x_j)$



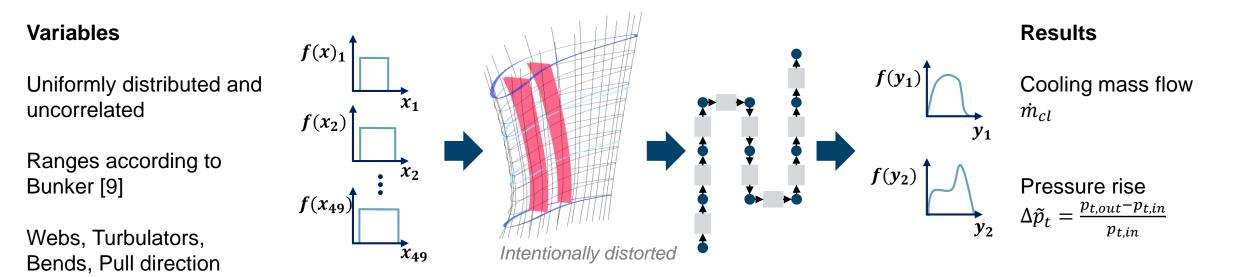
#### Numerical Setup of the Analysis Definition of the Probabilistic Model

#### **Model Description**

- High-Pressure-Turbine Blade of second stage
- Multipass-System with rib-roughened walls

#### **Boundary Conditions of 1D flow solver**

- Wall temperature of elements in flow network
- Total pressure and temperature at entry node
- Static pressure at exit node



#### 10/11/2019

➤ 49 parameters



#### **Evaluation of the Sensitivity Analysis** Reference Simulation

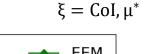
Elementary Effects Study		Monte-	Monte-Carlo-Simulation	
N <sub>sim</sub>	500	Latin-H	ypercube-Sampling	
$\mathbf{p}^{EEM}$	6	N <sub>sim</sub>	500	
		RSM	1 order ( $R^2 = 0.935$ )	

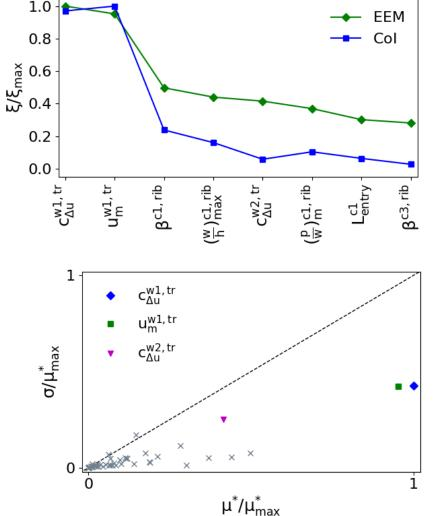
#### Importance Ranking of the cooling mass flow

- Good agreement between the ranking of EEM and Col
- Slight deviations in ranking within small order
- Amount of cooling mass flow dominated by Distance-Scaling Factor c<sup>w1</sup><sub>Δu</sub> and reference position u<sup>w1</sup><sub>m</sub> of the first Web
- No significant interactive effects detectable with EEM

© MTU Aero Engines AG. The information contained herein is proprietary to the MTU Aero Engines group companies.

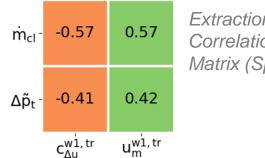
EEM und Col equivalent for the investigated problem





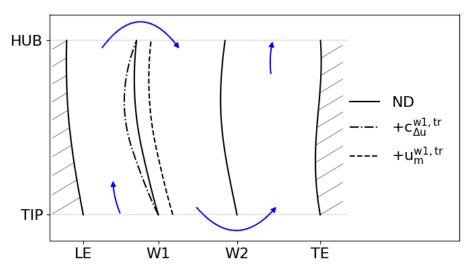


#### **Evaluation of the Sensitivity Analysis** Reference Simulation



Extraction of the Correlation-Coefficient-Matrix (Spearman)

Schematic view of flow channels



Elementary Effects Study		Monte-Carlo-Simulation	
N <sub>sim</sub>	500	Latin-Hyp	ercube-Sampling
p <sup>EEM</sup>	6	N <sub>sim</sub> RSM	500 1 order ( $R^2 = 0.963$ )

#### **Correlation Analysis**

- Flow cross section in nominal design slightly smaller in first channel
- Impact of  $c_{\Delta u}^{w1,tr}$  enlargement on first channel
  - Reduction of overall cross section
  - Reinforcement of the convergent-divergent area change
- Impact of  $u_m^{w1,tr}$  enlargement
- Reduction of the area change in the entire system
- Adjustment of flow cross sections throughout the system reduces pressure losses and thus increases mass flow

Analysis-of-Variance allows interpretation of physical relations

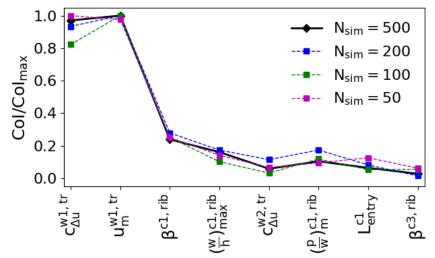


## **Evaluation of the Sensitivity Analysis**

Influence of the Sampling Size on the Ranking for Cooling Mass Flow

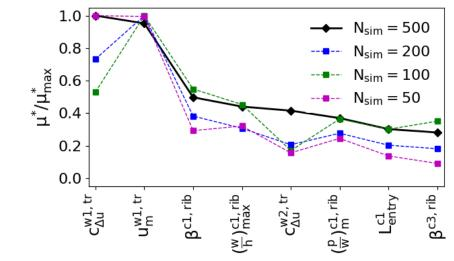
#### **Coefficient-of-Importance**

- Good agreement in overall ranking with decreasing sampling size
- Importance of  $c_{\Delta u}^{w1,tr}$  slightly depends on sampling size
  - > Well prediction related to linear system behavior



#### **Elementary-Effects-Method**

- Importance of  $c_{\Delta u}^{w1,tr}$  strongly depends on sampling size
- Clear scattering in ranking after 6<sup>th</sup> Variable compared to reference simulation
  - EEM seems more sensitive to population size



In general good agreement of Col and EEM for the same population size
Importance ranking with Col more stable even for very small sampling sizes



## Summary

#### Parametrization of the cooling system

- Deterministic parametric based on cubic splines proved not suitable for probabilistic approach
- Introduction of the Analytical-Coupling parametric for the variation of splines
- Easier interpretation of the physical relationships between geometric variations and resulting system behavior

#### Sensitivity Analysis of the cooling flow to geometric variations

- Variation of 49 uncorrelated, uniformly distributed variables within ranges taken from literature research
- Cooling mass flow dominated by parameters of first web
- Equalizing the flow cross sections throughout the system reduces pressure losses and increases mass flow

#### **Comparison of Elementary-Effects Method and Coefficient-of-Importance**

- Good agreement in the variable importance ranking for sufficiently large population size
- Importance ranking of Elementary-Effects Method allows more detailed investigation of the reason of importance
- Coefficient-of-Importance predicts variable importance more stable with decreasing sampling size for the considered problem and the assumed variable ranges and allows



## Outlook

#### Recommendation for the sensitivity analysis of cooling systems

- Examination of the sensitivities initially using variance-based approaches
  - > Quantification of variable importance based on the Coefficient-of-Importance
  - > Analysis of correlations to detect physical relationship between design parameters and the system response
- Additional investigation with the Elementary-Effects Method
  - > In case the system behavior does not follow a polynomial regression model
  - > Distinction between direct and interactive effect of a design variable is required

#### Motivation for future studies

- Comparison of EEM and Col for problems with strong interactions between the variable input parameters
- Comparison of Sobol-Indices with EEM and Col considering the detected sensitivities and numerical effort
- Sensitivity analysis of cooling systems with higher complexity such as systems including film and trailing edge cooling
- Investigation of differences between the sensitivities of vane and blade cooling systems



# Thank you for your attention



## **Bibliography**

- [1] Han, J. C., Dutta, S., and Akkad, S. V., 2000: *Gas Turbine Heat Transfer and Cooling Technology*, Taylor and Francis, New York
- [2] Ebenhoch, G., Speer, T. M., 1994: Simulation of Cooling Systems in Gas Turbines, ASME Paper 94-GT-49, The Hague, Netherlands
- [3] Truckenbrodt, E., 1980: *Fluidmechanik Band 2*, Second Edition, Springer-Verlag Berlin, Heidelberg, New York 1980
- [4] Morris, M. D., 1991: Factorial sampling plans for preliminary computational experiments. Technometrics, 33(2): 161–174,
- [5] Saltelli, A., M. Ratto, T. Andres, F. Campolongo, J. Cariboni, D. Gatelli, M. Saisana, and S. Tarantola, 2008: *Global sensitivity analysis: the primer*, John Wiley & Sons
- [6] Campolongo, F., Cariboni, J., and Saltelli, A., 2007: *An effective screening design for sensitivity analysis of large models*, Environmental Modelling and Software 22, 1509-1518
- [7] Most, T., and Will, J., 2011: Sensitivity analysis using the Metamodel of Optimal Prognosis, Weimar Optimization and Stochastic Days 8.0
- [8] Bayer, V., and Roos, D., 2008: *Efficient Modelling and Simulation of Random Fields,* Grauber, Schmidt & Proske, Proceedings of the sixth International Probabilistic Workshop, Darmstadt, Germany
- [9] Bunker, R., 2008: *The Effects of Manufacturing Tolerances on Gas Turbine Cooling*, AMSE Paper GT2008-50124, Proceedings of ASME Turbo Expo 2008, Berlin, Germany